
NEW DAWN

By Melanie Samra and Deborah Edwards



DP23920-44 | New Dawn Panel | Blue Multi



DP23928-14 | Marble 1 | Tan



DP23925-42 | Birds | Blue



DP23929-91 | Veined Marble 2 | Pale Gray



DP23924-92 | Trees | Gray



DP23922-44 | New Dawn Textured Ombre (Running Yardage) | Blue Multi



DP23929-44 | Veined Marble 2 | Blue



DP23930-96 | Stria Veined Marble 3 | Mid Gray



DP23928-98 | Marble 1 | Charcoal



B23922-44 | Ombre Wide Backing | Blue Multi




DP23926-94 | Pebbles | Gray



DP23924-12 | Trees | Beige




DP23927-46 | Elephant Texture | Blue



DP23923-94 | Elephants | Gray



DP23927-94 | Elephant Texture | Gray



DP23921-44 | New Dawn Elephant (Running Yardage) | Blue Multi





By Melanie Samra and Deborah Edwards

New Dawn is a creation from the dynamic design duo, Deborah Edwards and Melanie Samra of Northcott. Inspired by the Serengeti, one of the seven natural wonders, New Dawn features magnificent elephants at a water hole against a backdrop of acacia trees. The collection features a unique design technique that is layered with a multitude of natural textures. The sophisticated style is intricate and complex. A selection of exquisite natural marble and stone textures complete the coordination. Journey through the wonders of the Serengeti in a tranquil palette of natural hues that reflect the landscape in quiet shades blue, brown and gray.